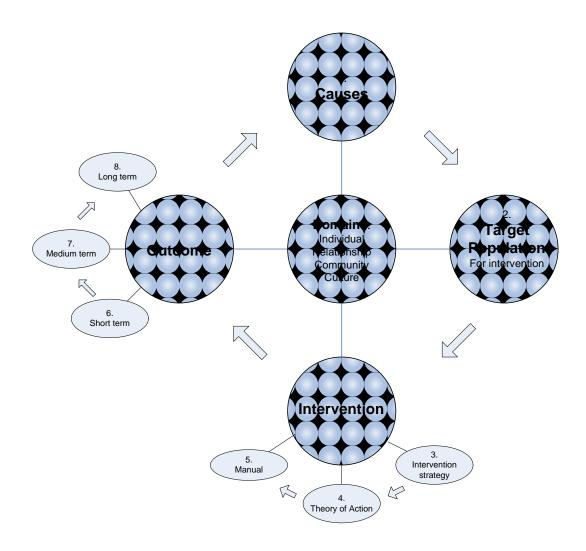
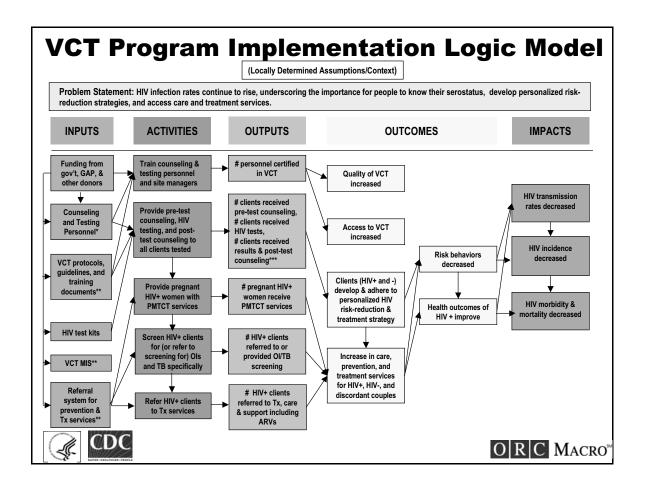


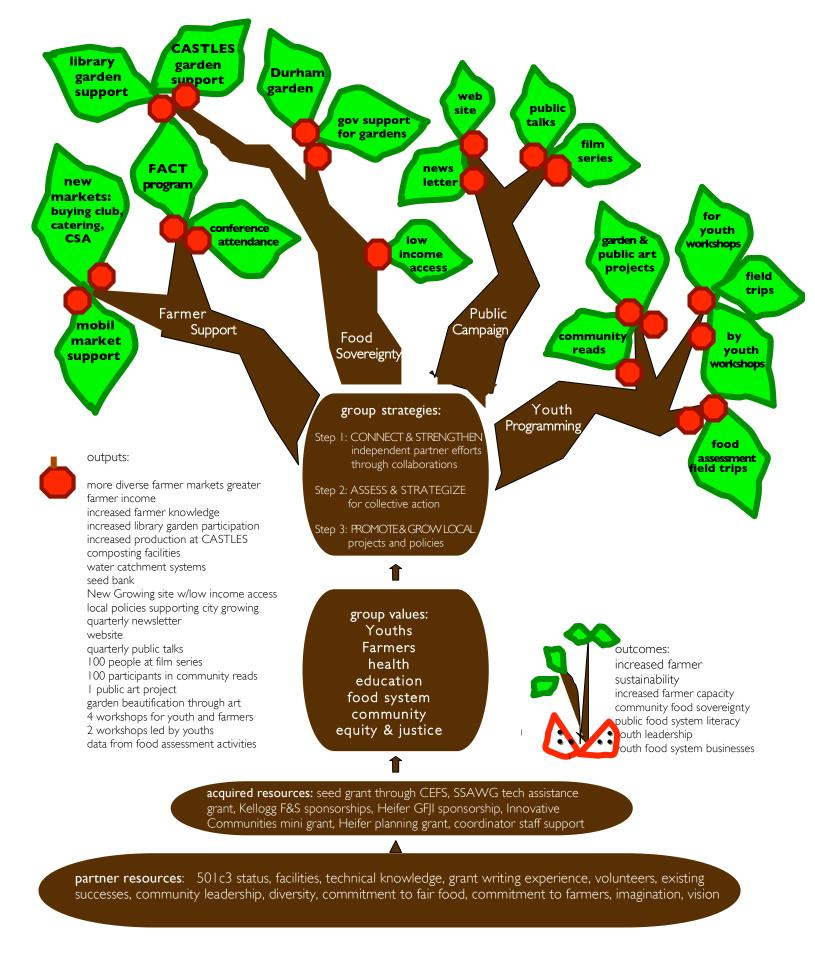
LOGICAL MODEL FOR YOUTH SUICIDE, VIOLENCE, AND SUBSTANCE ABUSE PREVENTION AND TREATMENT INTERVENTIONS



Source: One Sky Center, Oregon Health & Science University. (2008). *Culture-based interventions: The Native Aspirations Project.*



- * Personnel include counselors, lab techs & VCT site managers.
- ** At the beginning of programs, inputs such as VCT guidelines, protocols, management information systems (MIS), and referral systems will need to be developed and would be considered "activities" and "outputs". When these products and systems are in place, they become "inputs".
- *** With rapid testing, pre-test counseling, testing, and post-test counseling occur within a short time-frame. Each step is identified because it is possible that there might be a short time lag between steps that may present the possibility of some client attrition.



The Community Nutrition Education (CNE) Logic Model - Overview

