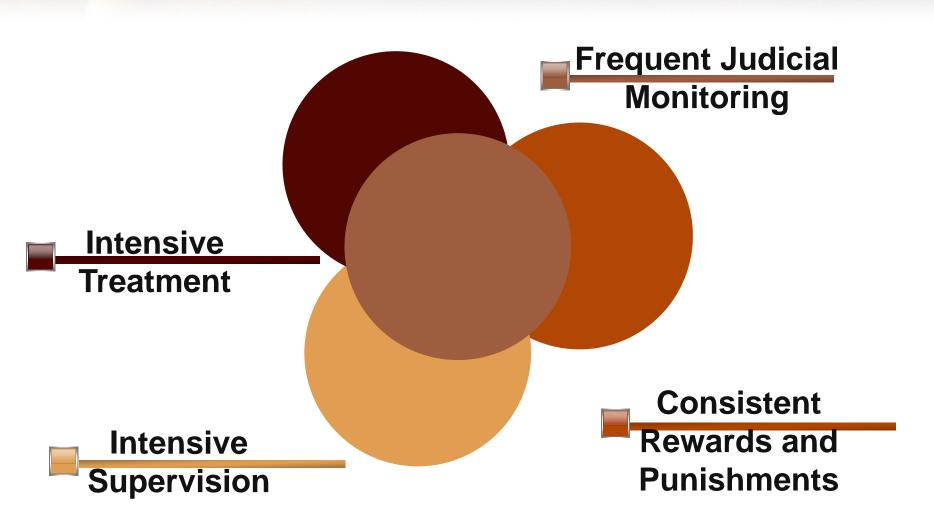
## **Drug Courts in Virginia**





#### **Elements of Drug Court**





#### **Target Population for VA Drug Courts**






#### **Drug Court Demographics**

# Drug Court Demographics

60%
self-report
a trauma
background

68%
have been
in txt
before

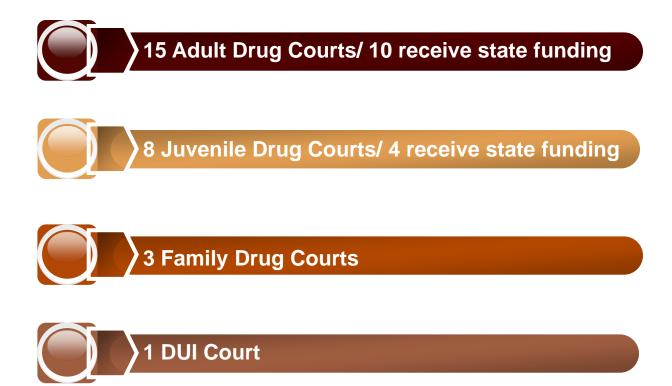


60% are dually diagnosed

50% have prior felony convictions



#### **Key Facts – Virginia Drug Courts**



Of the 27 Drug Courts in Virginia, 14 receive state funding



Annual Virginia Supreme Court Evaluations

Independent Evaluations on Individual Courts



### **Statewide Drug Court Data**

14 state funded courts only

 1,347 participants were served by these 14 state funded drug treatment court programs in FY07;

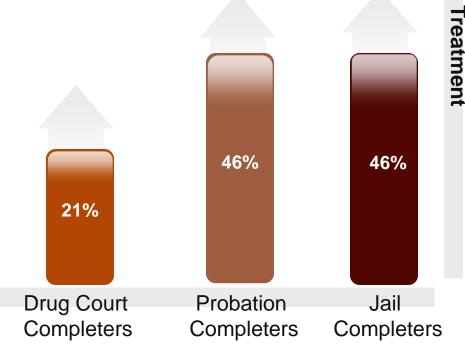
 971 participants were active in these programs at the end of FY07;

NOTE: 1,216 of the participants were served in adult drug courts; the remaining 131 participants were enrolled in a juvenile drug court.



**Recidivism Rates After Treatment** 

Drug Court graduates are re-incarcerated at lower rates than comparison groups during the 18 month period after treatment ends.



Re-incarceration Rates After



Probation

Completers

**Drug Court** 

Completers

**Employment After Treatment** 

Drug Court graduates have higher employment rates **Employment After Treatment** than comparison groups during the 18 month period after treatment ends. 79% 32% 7%

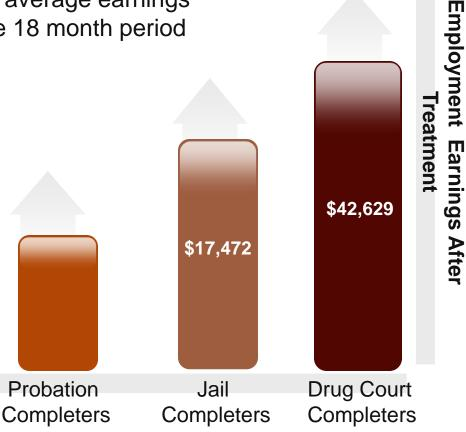
Jail

Completers



**Average Employment Earnings After Txt** 

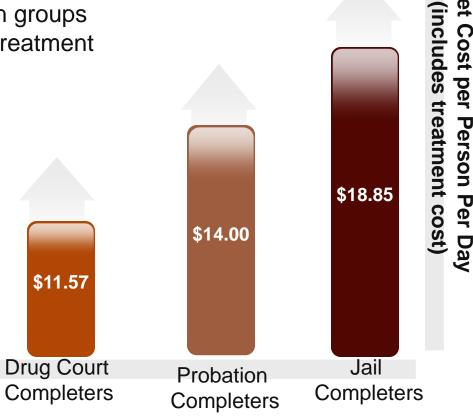
Drug Court graduates have higher average earnings than comparison groups during the 18 month period after treatment ends.





**Net Cost Per Person Per Day (including treatment)** 

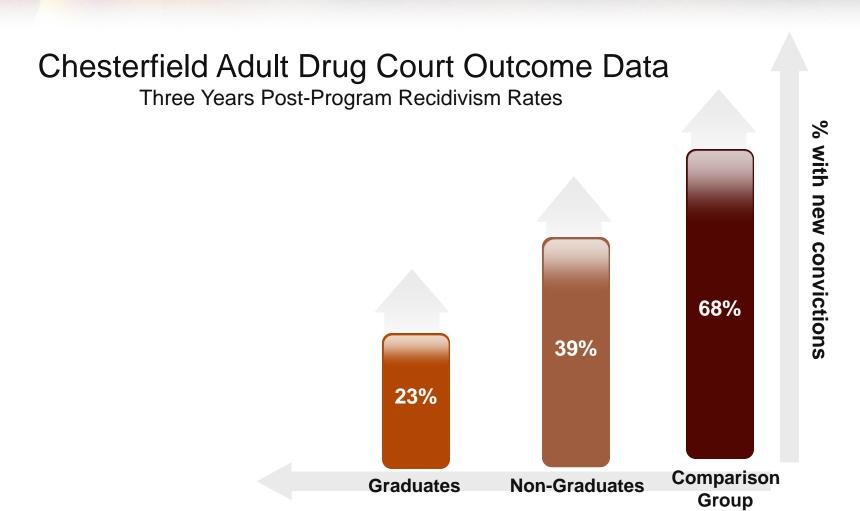
Drug Court graduates imposed lower costs to the state and locality than comparison groups during the 18 month period after treatment ends.





#### **Recidivism Data – Three years**

**Chesterfield Adult Drug Court** 





#### **Recidivism Data – Three years**

On average the comparison group had nearly six times more new convictions than the graduates and over two and a half times the number of new convictions of the terminated clients.



#### **Additional Outcome Data**



70% of drug court participants remain in program for at least 6 months

Only 2.7% of all drug screens per year are positive

Over \$13,000 was collected and returned to crime victims last year.

Participants paid over \$40,000 towards the cost of drug court last year.

